# NCCP

National Center for Children in Poverty

Mailman School of Public Health Columbia University

# RHODE ISLAND Adolescent Profile

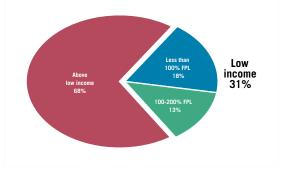
Although adolescence is generally perceived as a period of good health, many in this age group face poor health outcomes and establish unhealthy behaviors that follow them into adulthood. An adolescent's ability to successfully navigate the transition to adulthood is influenced not only by behaviors and exposure to risk but also by demographic characteristics such as race/ethnicity, geography, family income, and health insurance status, among others. State policies that promote access to high quality services for all adolescents can mitigate the effects of some of these factors and help ensure that adolescents enter adulthood healthy, independent, and ready to thrive. This state profile provides data on Rhode Island's 89,600 adolescents age 12 to 18 and highlights state policy choices in health, mental health, violence and injury prevention, and youth development that improve access to and quality of services and promote the health and well-being of this age group.

91% 87% 72% 68% 26% 24% 13% Uninsured Insured Private Insurance Public Insurance Rhode Island U.S.

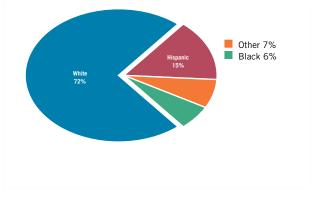
Updated: June 1, 2011

Health Insurance Coverage Among Adolescents Aged 12-18, 2008<sup>1</sup>

Family Income Among Adolescents Aged 12-18, 2008<sup>1</sup>



Race/Ethnicity Among Adolescents Aged 12-18, 2008<sup>2</sup>



Type of Area of Residence Among Adolescents Aged 12-18, <sup>3</sup>

### **State Choices to Promote Access**

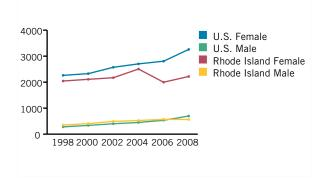
Promotion, Prevention, and Early Intervention

- Medicaid [2009]<sup>4</sup>
- CHIP [2009]<sup>4</sup>
- Extend CHIP to cover legal immigrant children [2010]<sup>5</sup>
- Maintain or suspend but do not terminate Medicaid enrollment for youth committed to a juvenile facility [2009]<sup>6</sup>
- Use Chafee funds to provide Medicaid eligibility to foster care youth aging out of the system [2009]<sup>7</sup>
- ☑ Require CHIP coverage for contraceptives [2006]<sup>8</sup>
  - HIV prevention education [2006]<sup>10</sup>
  - STI prevention education [2006]<sup>10</sup>
  - Pregnancy prevention education [2006]<sup>10</sup>
- Require physical activity and fitness taught in schools [2006]<sup>10</sup>

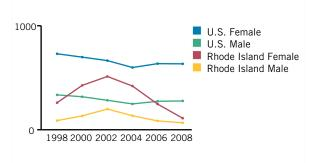
#### Services in Schools

- Provide funding for School-based Health Centers (SBHCs) [2008]<sup>11</sup>
  - Medicaid [2008]<sup>12</sup>
  - CHIP [2008]<sup>12</sup>
  - Require districts or schools to provide services for HIV, STDs, and pregnancy prevention [2006]<sup>13</sup>

# Chlamydia Rates Among Adolescents Aged 15-19, by Gender per 100.000, 1998-2008<sup>14</sup>



# Gonorrhea Rates Among Adolescents Aged 15-19, by Gender per 100,000, 1998-2008<sup>14</sup>



## HEALTH

#### **State Choices to Promote Access (continued)**

#### Law and Legislation

- Prenatal care [2010]<sup>15</sup>
- Contraceptive and family planning services [2010]<sup>16</sup>
- HIV and STI prevention and treatment services [2010]<sup>17</sup>
- Medical care for their own children  $[2010]^{17}$
- Abortion without parental notification or permission [2010]<sup>18</sup>

#### **State Choices to Promote Quality**

#### Promotion, Prevention, and Early Intervention

- ✓ 5 Screenings for children 10-14 years [2009]<sup>19</sup>
- ✓ 4 Screenings for children 15-18 years [2009]<sup>19</sup>
- Require or recommend that schools make fruits or vegetables available to students whenever other food is offered or sold [2006]<sup>20</sup>
- Require or recommend that schools make healthful beverages available to students whenever other beverages are offered or sold [2006]<sup>20</sup>
- Have statutory nutritional standards for school meal programs beyond federal regulations [2005]<sup>21</sup>
- Specify time requirements for physical education [2006]<sup>22</sup>

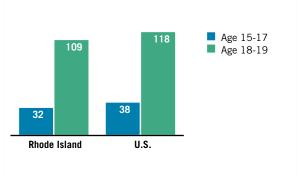
#### **Services in Schools**

Have a program office dedicated to SBHCs [2008]<sup>12</sup>

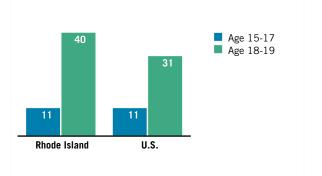
#### Workforce Development

Require newly hired health education teachers to have undergraduate or graduate training in health education [2006]<sup>23</sup>

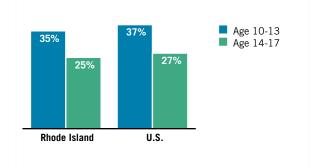




#### Abortion Rates Among Adolescents Aged 15-19 by Age Group per 1,000, 2005<sup>24</sup>



#### **Obesity/Overweight Status Among Adolescents Aged** 10-17, by Age Group, 2007<sup>25</sup>



## MENTAL HEALTH

#### **State Choices to Promote Access**

#### **Promotion, Prevention, and Early Intervention**

- Have a public school health education curriculum that requires drug/alcohol prevention education [2006]<sup>10</sup>
- Have legislation or board of education policy that explicitly establishes and applies social and emotional learning standards [2010]<sup>26</sup>

#### **Services in Schools**

Counseling for emotional or behavioral disorders [2006]<sup>27</sup>

> Personal communication from the state indicates that this policy is in place, as of October 2010.

Crisis intervention for personal problems [2006]<sup>28</sup>

Suicide prevention services [2006]<sup>29</sup> Law and Legislation

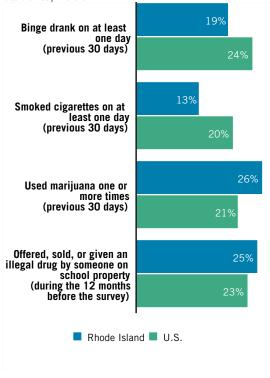
- Allow minors to consent to outpatient mental health care [2010]<sup>30</sup>
- Allow minors to consent to care for drug or alcohol abuse [2010]<sup>31</sup>

#### **State Choices to Promote Quality**

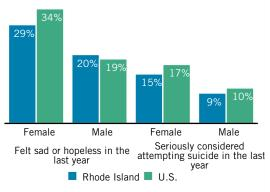
#### **Workforce Development**

- School counselors [2006]<sup>32</sup>
- School psychologists [2006]<sup>32</sup>
- School social workers [2006]<sup>32</sup>
- Provide funding or staff development on emotional and mental health to health education teachers [2006]<sup>33</sup>

#### Self-reported Substance Use Among High School Students, 2009<sup>34</sup>



#### **Serious Mental Health Disturbances Among High School** Students, by Gender, 2009<sup>34</sup>



# Self-reported mental health needs of youth in juvenile justice residential placement (not state-specific)[2003]<sup>35</sup> 68% Easily upset 61% Lost temper easily 61% Felt angry a lot 51% Had nervous or worried feelings keep you from doing things you want to do? 52% Felt lonely too much of the time 70% Had something very bad or terrifying happen to you 67% Seen someone severely injured or killed (in person)

# VIOLENCE AND INJURY PREVENTION

#### **State Choices to Promote Healthy Behaviors**

Promotion, Prevention, and Early Intervention

Require injury and violence prevention and safety taught in schools [2006]<sup>10</sup>

#### Law and Legislation

- Require helmets for all motorcycle and lowpower cycle (LPC) riders 17 and younger [2010]<sup>36</sup>
- Require bicycle helmets on riders 17 and younger [2010]<sup>37</sup>
- Ban all cell phone use for adolescent novice drivers [2010]<sup>38</sup>
- Ban texting while driving for adolescent novice drivers [2010]<sup>39</sup>
- Stalking statutes explicitly address cyberstalking, including third party harassment [2006]<sup>40</sup>

### **State Choices to Promote Quality**

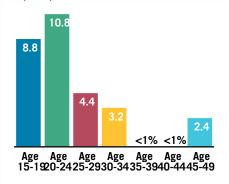
#### Promotion, Prevention, and Early Intervention

- **P** Require school curricula to address dating violence [2010]<sup>42</sup> **Workforce Development**
- Provide funding for staff development or offered staff development on violence and injury prevention and safety to health education teachers [2006]<sup>43</sup>

#### Law and Legislation

- Have laws that protect students from bullying and harassment on the basis of sexual orientation and gender identity or expression [2010]<sup>44</sup>
- Have graduated driver licensing system [2010]<sup>45</sup>
  - ☑ Require learner's entry age at 16 [2010]<sup>45</sup>
  - Require learner's holding period at least 6 months [2010]<sup>45</sup>
  - Require practice driving certification at least 30 hours [2010]<sup>45</sup>
  - Require night driving restriction at 9 or 10pm [2010]<sup>45</sup>
  - Restrict underage passengers to 1 or 2 [2010]<sup>46</sup>
  - Require that restrictions last until age 18 [2010]<sup>47</sup>
- Have domestic violence protection laws for adolescents that received a score of B or higher from Break the Cycle [2009]<sup>48</sup>
  - Allow victims of domestic violence who are dating their abuser to apply for a civil domestic violence protection or restraining order [2009]<sup>48</sup>
  - Have protection laws that do not exclude same-sex couples, explicitly or by stated intent [2009]<sup>48</sup>
  - Allow minors to petition for protection orders [2009]<sup>49</sup>
  - Allow victims to petition for restraining order against a minor [2009]<sup>49</sup>

# Rates of Motor Vehicle Traffic Occupant Deaths per 100,000, 2007<sup>41</sup>



Require school curricula to address dating violence [2010]<sup>42</sup>

# YOUTH DEVELOPMENT

### **State Choices to Promote Access**

#### **Educational Attainment**

Set minimum compulsory completion age of
high school at 18 or older [2010] <sup>50</sup>

- Provide funding for after-school/out-of-school time programs for youth [2010]<sup>51</sup>
- □ Fund mentoring initiatives [2010]<sup>52</sup>
- Allow undocumented immigrants to receive in-state tuition [2008]<sup>53</sup>
- Provide Educational and Training Vouchers or tuition waivers for foster youth seeking post-secondary education [2010]<sup>54</sup>

#### **Transition to Adulthood**

Fund a career and technical education office within its education department [2010]<sup>55</sup>

#### **State Choices to Promote Quality**

#### **Educational Attainment**

- Fund afterschool/out-of-school time program evaluation initiative for youth [2010]<sup>56</sup>
- Use the Compact Rate formula to measure graduation rate [2010]<sup>57</sup>

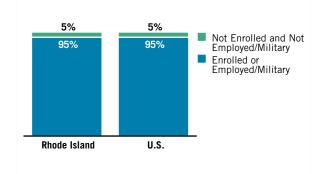
#### Transition to Adulthood

- Have a career and technical education office that partners with communities to offer internship programs [2010]<sup>58</sup>
- Collaborate with private sector to expand job opportunities for youth aging out of foster care [2010]<sup>59</sup>
- Provide aftercare services to ease transition from juvenile justice system, including education, life skills training, vocational training, and counseling services [2010]<sup>59</sup>
- Allow foster youth aging out of system to voluntarily retain state guardianship until age 21 [2009]<sup>60</sup>

#### Law and Legislation

Have a legislative youth advisory council or commission [2009]<sup>61</sup>





# DATA NOTES AND SOURCES

- 1. State data were calculated from the Annual Social and Economic Supplement (the March supplement) of the Current Population Survey from 2007, 2008, and 2009, representing information from calendar years 2006, 2007, and 2008. NCCP averaged three years of data because of small sample sizes in less populated states. The national data were calculated from the 2009 data, representing information from the previous calendar year.
- 2. Race/ethnicity estimates were excluded if the unweighted sample size in the denominator was less than 50.

State data were calculated from the Annual Social and Economic Supplement (the March supplement) of the Current Population Survey from 2007, 2008, and 2009, representing information from calendar years 2006, 2007, and 2008. NCCP averaged three years of data because of small sample sizes in less populated states. The national data were calculated from the 2009 data, representing information from the previous calendar year.

3.

- 4. Children's Health Coverage State Fact Sheets, Children's Defense Fund. Children's Defense Fund website. Accessed Feb. 2, 2010, from www.childrensdefense.org/child-research-data-publications/data/state-data-repository/childrens-health-coverage-state-factsheets.html.
- 5. National Immigration Law Center, Guide to Immigrant Eligibility for Federal Programs: Update Page. 2010. Medical Assistance Programs for Immigrants in Various States. Accessed Aug. 2, 2010, from www.nilc.org/pubs/guideupdates/med-services-for-imms-in-states-2010-07-28.pdf.

Wiley, Dinah, National Immigration Law Center. Aug. 2, 2010. Personal communication.

6. Personal communication from the state indicates that this policy is in place, as of October 2010.

Kaye, Neva; Zemel, Sarabeth. 2009. Medicaid Eligibility, Enrollment, and Retention Policies: Findings from a Survey of Juvenile Justice and Medicaid Policies Affecting Children in the Juvenile Justice System (Models for Change: Systems Reform in Juvenile Justice). National Academy for State Health Policy. Accessed July 21, 2010, from www.nashp.org/sites/default/files/ MacFound11-09.pdf.

Personal communication with state agency: includes private letters, memos, some electronic communication (i.e. email, personal interviews, or telephone conversations).

7. Personal communication from the state indicates that this policy is not in place, as of October 2010.

Kaiser Commission on Medicaid and the Uninsured, Challenges of Providing Health Coverage for Children and Parents in a Recession: A 50 State Update on Eligibility Rules, Enrollment and Reneweal Procedures, and Cost-Sharing Practices in Medicaid and SCHIP in 2009. State Income Eligibility Guidelines for Children's Regular Medicaid, Children's SCHIP-funded Medicaid Expansions and Separate SCHIP Programs (Percent of the Federal Poverty Line) January 2009. (Table 1). Accessed Aug. 16, 2010, from www.kff.org/medicaid/upload/7855\_TABLES.pdf.

8. Gold, Rachel Benson; Sonfield, Adam. 2001. Reproductive Health Services for Adolescents Under the State Children's Health Insurance Program. Family Planning Perspectives 33(2):83-87.

Medicaid Cuts: Benefits May Be Reduced for Women. 2006. National Women's Law Center website. Accessed Mar. 5 2010, from www.nwlc.org/pdf/FSMedicaidandtheDRA\_04.21.06.pdf.

9. Personal communication from the state indicates that this policy is in place, as of October 2010.

Centers for Disease Control and Prevention, Childcare and School Vaccination Requirements. 2008. Summary of Vaccination Requirements by Vaccine or Antigen 2007-2008. Accessed Aug. 16, 2010, from www2a.cdc.gov/nip/schoolsurv/ CombinedLaws2007.pdf.

10. Centers for Disease Control and Prevention, State-Level School Health Policies and Practices. A State-by-State Summary from the School Health Policies and Programs Study 2006. Table 1.5. Accessed July 29, 2010, from www.cdc.gov/HealthyYouth/SHPPS/ 2006/summaries/pdf/State\_Level\_Summaries\_SHPPS2006.pdf.

Centers for Disease Control and Prevention, State-Level School Health Policies and Practices. A State-by-State Summary from the School Health Policies and Programs Study 2006. Table 1.6. Accessed July 29, 2010, from www.cdc.gov/HealthyYouth/SHPPS/ 2006/summaries/pdf/State\_Level\_Summaries\_SHPPS2006.pdf.

11. Funded through community service grants, not specific dedicated funding.

Schlitt, John J.; Juszczak, Linda J.; Eichner, Nancy Haby. 2008. Current Status of State Policies that Support School-Based Health Centers. Public Health Reports 123(6): 731-738.

- 12. Schlitt, John J.; Juszczak, Linda J.; Eichner, Nancy Haby. 2008. Current Status of State Policies that Support School-Based Health Centers. Public Health Reports 123(6): 731-738.
- 13. Centers for Disease Control and Prevention, State-Level School Health Policies and Practices. A State-by-State Summary from the School Health Policies and Programs Study 2006. Table 3.3. Accessed July 29, 2010, from www.cdc.gov/HealthyYouth/SHPPS/

2006/summaries/pdf/State\_Level\_Summaries\_SHPPS2006.pdf.

- 14. Centers for Disease Control and Prevention, CDC WONDER. Selected STDs by Age, Race/Ethnicity, and Gender, 1996-2008 request. Accessed Aug. 12, 2010, from wonder.cdc.gov/std.html.
- 15. No explicit policy, but minors may be able to consent to care based on the constitutional right of privacy, if the site is funded under the federal Title X Family Planning Program, or services are paid for by Medicaid.

English, Abigail; Bass, Lindsay; Boyle, Alison Dame; Eshragh, Felicia. 2010. State Minor Consent Laws: A Summary, 3rd Edition. Center for Adolescent Health and the Law.

16. Personal communication from the state indicates that this policy is not in place, as of October 2010.

English, Abigail; Bass, Lindsay; Boyle, Alison Dame; Eshragh, Felicia. 2010. State Minor Consent Laws: A Summary, 3rd Edition. Center for Adolescent Health and the Law.

- 17. English, Abigail; Bass, Lindsay; Boyle, Alison Dame; Eshragh, Felicia. 2010. State Minor Consent Laws: A Summary, 3rd Edition. Center for Adolescent Health and the Law.
- 18. Except in cases of medical emergency or judicial bypass.

English, Abigail; Bass, Lindsay; Boyle, Alison Dame; Eshragh, Felicia. 2010. State Minor Consent Laws: A Summary, 3rd Edition. Center for Adolescent Health and the Law.

- 19. U.S. Department of Health and Human Services, Centers for Medicare and Medicaid Services. 2009. The Annual EPSDT Report (Form CMS-416). Accessed July 27, 2010, from www.cms.gov/MedicaidEarlyPeriodicScrn/downloads/508\_416\_Form\_3-05.pdf.
- 20. Personal communication from the state indicates that this policy is in place, as of October 2010.

Centers for Disease Control and Prevention. 2007. State-Level School Health Policies and Practices: A State-by-State Summary from the School Health Polices and Programs Study 2006. Table 5.5. Accessed Nov. 18, 2009, from www.cdc.gov/HealthyYouth/ shpps/2006/summaries/pdf/State\_Level\_Summaries\_SHPPS2006.pdf.

21. Personal communication from the state indicates that this policy is in place, as of October 2010.

State Policies Related to Student Health and Nutrition. 2005. Education Commission of the States website. Accessed Feb. 3, 2010, from www.ecs.org/clearinghouse/61/75/6175.htm.

- 22. Centers for Disease Control and Prevention. 2007. State-Level School Health Policies and Practices: A State-by-State Summary from the School Health Polices and Programs Study 2006. Table 2.9. Accessed Nov. 18, 2009, from www.cdc.gov/HealthyYouth/ shpps/2006/summaries/pdf/State\_Level\_Summaries\_SHPPS2006.pdf.
- 23. Centers for Disease Control and Prevention. 2007. State-Level School Health Policies and Practices: A State-by-State Summary from the School Health Policies and Programs Study 2006. Table 1.11. Accessed Nov. 18, 2009, from www.cdc.gov/ HealthyYouth/shpps/2006/summaries/pdf/State\_Level\_Summaries\_SHPPS2006.pdf.
- Kost, Kathryn; Henshaw, Stanley; Carlin; Liz. 2010. U.S Teenage Pregnancies, Births and Abortions: National and State Trends and Trends by Race and Ethnicity, Guttmacher Institute. Accessed Aug. 12, 2010, from www.guttmacher.org/pubs/ USTPtrends.pdf.
- 25. Body Mass Index (BMI) is a number calculated from a child's weight and height and is a reliable indicator of body fatness for most children and adolescents. BMI for children and adolescents, also referred to as BMI-for-age, is gender and age specific because their body fatness changes over the years as they grow and differs between males and females. Adolescents in the 85th to 94th percentile BMI-for-age were classified as overweight. Those in the 95th percentile or above BMI-for-age were classified as obese.

Child and Adolescent Health Measurement Initiative. 2007 National Survey of Children's Health, Data Resource Center for Child and Adolescent Health website. Accessed Aug. 12, 2010, from nschdata.org/DataQuery/ DataQueryResultsAllStates.aspx?validq=1.

26. Legislation proposed to include SEL learning programs in schools, however status unclear. SEL concepts were embedded into "Healthy Schools! Healthy Kids!," a three-year program which has been discontinued due to lack of funding.

Palmer, Kara. 2010. A Study of Statewide Social and Emotional Learning Policy and Practices: Prepared for the Raikes Foundation.

- Centers for Disease Control and Prevention. State-Level School Health Policies and Practices: A State-by-State Summary from the School Health Policies and Programs Study 2006. Table 3.2.2. Accessed Mar. 5, 2010, from www.cdc.gov/HealthyYouth/SHPPS/ 2006/summaries/pdf/State\_Level\_Summaries\_SHPPS2006.pdf.
- 28. Personal communication from the state indicates that this policy is in place, as of October 2010.

Centers for Disease Control and Prevention. State-Level School Health Policies and Practices: A State-by-State Summary from the School Health Policies and Programs Study 2006. Table 3.2.2. Accessed Mar. 5, 2010, from www.cdc.gov/HealthyYouth/SHPPS/ 2006/summaries/pdf/State\_Level\_Summaries\_SHPPS2006.pdf.

29. Personal communication from the state indicates that this policy is in place, as of October 2010.

Centers for Disease Control and Prevention, State-Level School Health Policies and Practices. A State-by-State Summary from the School Health Policies and Programs Study 2006. Table 3.3. Accessed July 29, 2010, from www.cdc.gov/HealthyYouth/SHPPS/ 2006/summaries/pdf/State\_Level\_Summaries\_SHPPS2006.pdf.

30. No explicit policy.

Many states generally allow emancipated minors, married minors, pregnant minors, minor parents, or other subgroups to consent for their own health care.

English, Abigail; Bass, Lindsay; Boyle, Alison Dame; Eshragh, Felicia. 2010. State Minor Consent Laws: A Summary, 3rd Edition. Center for Adolescent Health and the Law.

31. Personal communication from the state indicates that this policy is in place, as of October 2010.

Many states generally allow emancipated minors, married minors, pregnant minors, minor parents, or other subgroups to consent for their own health care.

English, Abigail; Bass, Lindsay; Boyle, Alison Dame; Eshragh, Felicia. 2010. State Minor Consent Laws: A Summary, 3rd Edition. Center for Adolescent Health and the Law.

- Centers for Disease Control and Prevention. State-Level School Health Policies and Practices: A State-by-State Summary from the School Health Policies and Programs Study 2006. Table 4.5. Accessed Mar. 5, 2010, from www.cdc.gov/HealthyYouth/SHPPS/ 2006/summaries/pdf/State\_Level\_Summaries\_SHPPS2006.pdf.
- 33. Personal communication from the state indicates that this policy is not in place, as of October 2010.

Centers for Disease Control and Prevention. State-Level School Health Policies and Practices: A State-by-State Summary from the School Health Policies and Programs Study 2006. Table 1.14. Accessed Mar. 5, 2010, from www.cdc.gov/HealthyYouth/SHPPS/ 2006/summaries/pdf/State\_Level\_Summaries\_SHPPS2006.pdf.

- 34. Centers for Disease Control and Prevention, Youth Risk Behavior Surveillance System (YRBSS). 2009. High School Youth Risk Behavior Survey, 2009. Accessed Aug. 10, 2010, from apps.nccd.cdc.gov/YouthOnline/App/Default.aspx.
- 35. Sedlak, Andrea J.; McPherson, Carla S. 2010. Youth's Needs and Services: Findings from the Survey of Youth in Residential Placement, OJJDP Juvenile Justice Bulletin. Accessed July 19, 2010, from www.ncjrs.gov/pdffiles1/ojjdp/227728.pdf.
- 36. All LPCs with an engine displacement greater than 50cc, brake horsepower greater than 4.9 or can attain speeds greater than 30 mph are covered by the motorcycle helmet law.

Insurance Institute for Highway Safety, Highway Loss Data Institute. 2010. Current US Motorcycle and Bicycle Helmet Laws website. Accessed Apr.16, 2010, from www.iihs.org/laws/HelmetUseCurrent.aspx.

37. Personal communication from the state indicates that this policy is in place, as of October 2010.

Insurance Institute for Highway Safety, Highway Loss Data Institute. 2010. Current US Motorcycle and Bicycle Helmet Laws website. Accessed Apr.16, 2010, from www.iihs.org/laws/HelmetUseCurrent.aspx.

- 38. Insurance Institute for Highway Safety, Highway Loss Data Institute. 2010. Current US Motorcycle and Bicycle Helmet Laws website. Accessed Apr.16, 2010, from www.iihs.org/laws/HelmetUseCurrent.aspx.
- 39. Governors Highway Safety Association: The States' Voice on Highway Safety. 2010. Cell Phone and Texting Laws website. Accessed Apr. 16, 2010, from www.ghsa.org/html/stateinfo/laws/cellphone\_laws.html.
- 40. Goodno, Naomi H. 2006. Cyberstalking, a New Crime: Evaluating the Effectiveness of Current State and Federal Laws, Berkeley Electronic Press Legal Series, Paper 1689. Accessed June 22, 2010, from Law.bepress.com/cgi/viewcontent.cgi?article=7936&context=expresso.
- 41. Web-based Injury Statistics Query and Reporting System (WISQARS), National Center for Injury Prevention and Control, Centers for Disease Control and Prevention. 2009. Accessed Nov. 8, 2010, from www.cdc.gov/ncipc/wisqars.
- 42. Rhode Island law requires school districts to incorporate dating violence education into the health education framework for grades 7-12, implement a dating violence policy, and provide dating violence training to school personnel in middle and high schools.

Break the Cycle: Empowering Youth to End Domestic Violence. 2009 and 2010 State Law Report Cards: A National Survey of Teen Dating Violence Laws. Accessed May 27, 2010, from www.breakthecycle.org/system/files/pdf/2010-Dating-Violence-State-Law-Report-Card-Full-Report.pdf.

State School Healthy Policy Database: Injury and Violence Prevention. 2010. National Association of State Boards of Education. Accessed February 18, 2010 from nasbe.org/healthy\_schools/hs/bytopics.php?topicid=1170&catExpand=acdnbtm\_catA.

- 43. Centers for Disease Control and Prevention. State-Level School Health Policies and Practices: A State-by-State Summary from the School Health Policies and Programs Study 2006. Table 1.14. Accessed Mar. 5, 2010, from www.cdc.gov/HealthyYouth/SHPPS/ 2006/summaries/pdf/State\_Level\_Summaries\_SHPPS2006.pdf.
- 44. Personal communication from the state indicates that this policy is in place, as of October 2010.

States With Safe Schools Laws. Gay, Lesbian and Sraight Education Network website. Accessed May 26, 2010, from www.glsen.org/cgi-bin/iowa/all/library/record/2344.html?state=media&type=media.

- 45. Insurance Institute for Highway Safety, Highway Loss Data Institute. Licensing Ages and Graduated Licensing Systems: Summary of all US Graduated Driver Licensing Laws. 2010. Accessed May 27, 2010, from www.iihs.org/laws/pdf/us\_licensing\_systems.pdf
- 46. First 12 months.

Insurance Institute for Highway Safety, Highway Loss Data Institute. Licensing Ages and Graduated Licensing Systems: Summary of all US Graduated Driver Licensing Laws. 2010. Accessed May 27, 2010, from www.iihs.org/laws/pdf/us\_licensing\_systems.pdf

47. Personal communication from the state indicates that this policy is in place, as of October 2010.

Insurance Institute for Highway Safety, Highway Loss Data Institute. Licensing Ages and Graduated Licensing Systems: Summary of all US Graduated Driver Licensing Laws. 2010. Accessed May 27, 2010, from www.iihs.org/laws/pdf/us\_licensing\_systems.pdf

- Break the Cycle: Empowering Youth to End Domestic Violence. 2009 and 2010 State Law Report Cards: A National Survey of Teen Dating Violence Laws. Accessed May 27, 2010, from www.breakthecycle.org/system/files/pdf/2010-Dating-Violence-State-Law-Report-Card-Full-Report.pdf.
- 49. Many states do not explicitly specify.

Break the Cycle: Empowering Youth to End Domestic Violence. 2009 and 2010 State Law Report Cards: A National Survey of Teen Dating Violence Laws. Accessed May 27, 2010, from www.breakthecycle.org/system/files/pdf/2010-Dating-Violence-State-Law-Report-Card-Full-Report.pdf.

- 50. Education Commission of the States. 2010. Compulsory School Age Requirements. Accessed Feb. 14, 2011, from www.ecs.org/ clearinghouse/86/62/8662.pdf.
- 51. U.S. Department of Health and Human Services. Administration for Children and Families. Afterschool Investments, State Afterschool Profile(s). Accessed Aug. 9, 2010, from nccic.acf.hhs.gov/afterschool/statep.html.

Personal communication with state agency: includes private letters, memos, some electronic communication (i.e. email, personal interviews, or telephone conversations).

52. Personal communication with the state indicates that this policy is in place, as of October 2010.

Administration for Children and Families: Child Care Bureau. Afterschool Investments - Settings and Activities: Mentoring. Accessed May 5, 2010, from www.nccic.acf.hhs.gov/afterschool/results.php?category=8&state=.

- 53. Education Commission of the States. 2008. In-state Tuition for Undocumented Immigrants. Accessed Aug. 3, 2010, from www.ecs.org/clearinghouse/75/53/7553.pdf.
- 54. National Resource Center for Youth Development: State by State Fact Pages. Accessed April 28, 2010, from www.nrcyd.ou.edu/ state-pages/search/tuition\_waiver.

State ETV Programs. 2010. ETV Program website. Accessed February 11, 2011, from www.statevoucher.org/ state\_not\_in\_service.shtml.

- 55. Personal communication with state agency: includes private letters, memos, some electronic communication (i.e. email, personal interviews, or telephone conversations).
- 56. Personal communication with the state indicates that this policy is in place, as of October 2010.

Data unavailable for many states.

Measuring Results: Research and Program Evaluation. Administration for Children and Families. U.S. Department of Health & Human Services website. Accessed June 22, 2010, from nccic.org/afterschool/results.php?category=41&state=.

- 57. Curran, Bridget; Reyna, Ryan. 2010. Implementing Graduation Counts: State Progress to Date, 2010. National Governors Association: Center for Best Practices. Accessed Feb. 14, 2011, from www.nga.org/Files/pdf/ 1012GRADCOUNTSPROGRESS.PDF.
- 58. This also includes apprenticeships, job shadowing, and work-based learning opportunities.

Personal communication with state agency: includes private letters, memos, some electronic communication (i.e. email, personal interviews, or telephone conversations).

59. Personal communication with the state indicates that this policy is in place, as of October 2010.

Personal communication with state agency: includes private letters, memos, some electronic communication (i.e. email, personal interviews, or telephone conversations).

60. Status subject to changes due to the provision in the Fostering Connections to Success Act which will allow states to claim Title IV-E funding for foster youth until age 21, beginning Oct. 2010.

Casey Family Programs. State Child Welfare Policy Database. Accessed Aug. 9, 2010, from www.childwelfarepolicy.org/pages/map.cfm.

Dworsky, Amy; Havlicek, Judy. 2009. Review of State Policies and Programs to Support Young People Transitioning Out of Foster Care. Chicago: Chapin Hall at the University of Chicago.

61. Personal communication with the state indicates that this policy is not in place, as of October 2010.

National Conference of State Legislatures. Statewide Legislative Youth Advisory Councils. Accessed Oct. 8, 2010, from www.ncsl.org/Portals/1/documents/cyf/Councils\_grid.pdf.

Individual state legislature homepages.